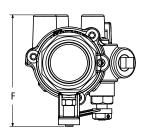


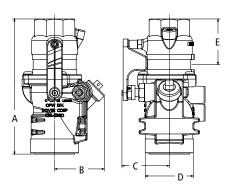
### **10 Plus Series Emergency Shut-Off Valves**

OPW raised the protection standard in emergency valves when it introduced the first double-poppet valve back in 1989. This industry-changing OPW innovation helped to significantly reduce the risk of fire, explosion, personal injury, property damage and environmental contamination at sites around the world. Major oil companies and jobbers agreed that providing added protection for their customers, investments and the environment were the three most convincing reasons for switching to the innovative new valves.

#### **Dimensions**

	1.5 in.	2.0 in.
Α	79/16	87/8
В	2 <sup>25</sup> / <sub>32</sub>	31/2
С	2 <sup>21</sup> /32	
D	211/16	31/2
E	<b>2</b> <sup>9</sup> / <sub>16</sub>	33/16
F	4 <sup>21</sup> / <sub>32</sub>	531/32





## **Listings and Certifications**





10 Plus Series Instruction Sheet Order Number: 201614

# **Materials**



### **Features**

- The ONLY emergency shut-off valve in the world designed to protect your customers, investments, and the environment against the potential hazards of undetected shear groove leaks caused by low-impact incidents
- The patented SmartGuard<sup>™</sup> design contains shear groove leaks, preventing fuel from leaking into sumps to help reduce the risk of fire, explosion, personal injury, property damage, environmental contamination, product loss and costly clean-up
- Superior shear groove design and engineering results in reliable valve shut-off in the event of a pull-over or dislodged dispenser. The 10 Plus utilizes the same time-tested field-proven design of the OPW 10 Series Emergency Shut-off Valve the most specified emergency shut-off valve in the world
- Fusible link releases to automatically close the valve to reduce fire hazard
- Rigorously tested to meet OPW's rigid quality standards
- E85 model has orange arm for visual indicator

# **Ordering Specifications**

Model #	Body Size			ody eight	Connection	Poppet	Application	Mounting
	in.	in. cm lb		kg	Threads	Configuration	••	System
10P-0150	11/2	4	6.7	3.05	NPT	Single	Pressure	Combination
10P-0152	11/2	4	6.8	3.10	NPT	Double	Pressure	Combination
10P-0152E85 * <b>E85</b>	11/2	4	6.8	3.10	NPT	Double	Pressure	Combination
10P-0200	2	5	11.2	5.12	NPT	Single	Pressure	Combination
10P-0202	2	5	11.2	5.12	NPT	Double	Pressure	Combination
10P-0202RF * <b>B100</b>	2	5	11.2	5.12	NPT	Double	Pressure	Combination



### **10 Plus Replacement Parts**

Description
10 Plus Single Poppet Replacement Top
10 Plus Double Poppet Replacement Top
11/2" Tetra Seal
Safety Hub/Fusible Link
E85 Safety Hub S/A Orange
2" Tetra Seal

Patented Thermal

Relief Valve

Air Test Port

Secondary

Poppet

Fusible

Link

Nickel-Plated,

Teflon-Coated

Main Stem

Main Poppet

### **Materials**

Top: Cast iron
Body: Cast iron
Disc: M-19

Carrier: Zinc-plated steel

Stem: Copper-nickel-chrome-plated brass

Low Profile

Main

**Poppet** 

Seat

Combination

Body

Poppet Spring: Stainless steel

Seal: M-19 O-Ring

Packing nut: Brass, Teflon®-coated
Inlet and outlet thread: 1-1/2" (4 cm) NPT

(British threads available)

\*With black Duragard® E-Coating

### **Features**

- ◆ High Flow Capacity the primary poppet is held out of the flow stream while the secondary poppet is held normally open to minimize head loss across the valve and to protect the poppet seals from damage and erosion. True 1-1/2" (4 cm) and 2" (5 cm) body sizes ensure maximum flow.
- Fire Protection a fusible link trips the valve closed at 165° F to shut off fuel supply to the dispenser.
- Main Poppet Seat Integral to the Top Assembly – having the main poppet seat as an integral part of the valve top ensures a new, clean seating surface is installed each time the top is replaced. This design also ensures that the integrity of the seal between the valve top and bottom is verified during line testing and allows full inspection of the main poppet when the top is removed.
- Duragard®-Coat Finish provides superior corrosion resistance.
- Reliable Shut-off a stainless steel main spring, a teflon-coated brass packing nut and a copper/nickel/ chrome-plated brass stem are designed to prevent tar build-up and corrosion from interfering with poppet operation after long periods of normal service without activation.

- Integral Test Port a 3/8" (9.5 mm) test port allows the piping system to be air-tested without breaking any piping connections.
- Patented Thermal Relief Valve relieves excessive pressure over 25 psi caused by thermal expansion of fuel in the dispenser piping system in the event of fire (double-poppet models only).
- Low-Profile Tops female and uniontop double-poppet valves have a lowprofile top to allow upgrading from OPW single-poppet valves without changing existing piping.
- Multiple Mounting Options valves are boss-mounted to stabilizer bars in sumps and pans or mounted to bars embedded in the island with optional U-Bolt kits 10UBK-015 (not included).
   Versatile Combination Body (boss mount/ U-Bolt mount) models are available to accommodate most mounting applications with one valve style.
- ◆ Underwriters Laboratories Uisted for use with gasoline and 85% and 100% methanol. All OPW 10 Emergency Shut-Off Valves meet requirements of UL STANDARD 842.
- Compatible with 85% ethanol (E85)

### 10 Series Emergency Shut-Off Valves

OPW 10 Series Emergency Shut-off Valves are installed on fuel supply lines beneath dispensers at grade level to minimize hazards associated with collision or fire at the dispenser. If the dispenser is pulled over or dislodged by collision, the top of the valve breaks off at the integral shear groove, activating poppets and shutting off the flow of fuel. Single-poppet models shut off supply flow, while double-poppet models shut off supply as well as prevent release of fuel from the dispenser's internal piping. The base of the emergency valve is securely anchored to the concrete dispenser island through a stabilizer bar system within the dispenser sump or pan to ensure proper shearing action. The valve base is secured to the stabilizer bar using a three-point boss mount system or a U-Bolt Kit (not included) 10UBK-015 (1-1/2") and 10URK-0200 (2 sold separately). Valve inlet (bottom) connections are female pipe threads and outlet (top) connections are available with female threads, male threads or a union fitting. Other options include suction system models with a normally closed secondary poppet which maintains prime, and models with external threads on the inlet body which connect to secondary containment systems.

# **PA15 Offset Adaptor**

The OPW PA15 Offset Adaptor is designed for adjusting misalignment of pipe in dispenser sumps and suction stubs. The PA15 has a low profile feature, and is designed for maximum flow.



Materials

Ductile Iron Black Duragard E-Coating

# **Ordering Specifications**

Part #	Thread Size		Offset		Height		Width		<b>Body Weight</b>	
Part #	in.	mm	in.	mm	in.	mm	in.	mm	lb.	kg
PA15-10	11/2	38.1	1	25	21/4	57.2	3 <sup>5</sup> /8	92.1	2	.9
PA15-15	11/2	38.1	11/2	38.1	21/4	57.2	41/8	104.8	2	.9
PA15-20	11/2	38.1	2	51	21/4	57.2	4 <sup>5</sup> / <sub>8</sub>	117.5	2	.9



# **OPW 10 Series Emergency Shut-Off Valves**

# **Ordering Specifications**

### **Female Threaded Top (Outlet) Connection Valves**

Model #	Body	y Size	Connection Threads	Poppet Configuration	Application	Replacement Top	
Wodel #	in.	cm	Connection Timeaus	ropper Configuration	Аррисаціон	керіасешені тор	
10BF-5725	11/2	4	NPT	Single	Pressure	10RFT-5750	
10BFP-5726	11/2	4	NPT	Double	Pressure	10FTP-5701	
10RF-2001	2	5	NPT	Single	Pressure	10RFT-5742	
10RFP-2002	2	5	NPT	Double	Pressure	10RFTP-5752	

### **Male Threaded-Top (Outlet) Connection Valves**

Model #	<b>Body Size</b>		Connection Threads	Danuat Canfiguration	Ammliantiam	Danissament Ten	
Wodel #	in.	kg	Connection inreads	Poppet Configuration	Application	Replacement Top	
10BM-5825	11/2	4	NPT	Single	Pressure	10RMT-5850	
10BHMP-5830	<b>1</b> <sup>1</sup> / <sub>2</sub>	4	NPT	Double	Pressure	10RMTP-5851	
10SBHMP-5830	<b>1</b> <sup>1</sup> / <sub>2</sub>	4	NPT	Double	Suction	10SHMTP-5811	
10RM-2003	2	5	NPT	Single	Pressure	10RMT-5842	
10RMP-2004	2	5	NPT	Double	Pressure	10RMTP-5852	

### **Union-Top (Outlet) Connection Valves**

Model #	Body Size in. kg		Connection Threads	Poppet Configuration	Application	Replacement Top
				5		
10BU-5925	11/2	4	NPT	Single	Pressure	10RUTC-5975
10BUP-5926	11/2	4	NPT	Double	Pressure	10UTCP-5901
10SBUP-5926	11/2	4	NPT	Double	Suction	10SUTCP-5911
10RU-2005	2	5	NPT	Single	Pressure	10RUTC-5962
10RUP-2006	2	5	NPT	Double	Pressure	10RUTCP-5972

NOTE: All BSPP Thread Shear Valves must be ordered through OPW's Europe or Asia office.

### **IMPORTANT NOTICE:**

When mounting the OPW 10 Series Emergency Shut-off Valves, the anchoring system employed must withstand a force greater than 650 ft. pounds per valve.

NFPA Code 30A, Automotive and Marine Service Station Code, requires that the automatic closing feature of emergency shut-off valves be checked at least once per year by manually tripping the hold-open linkage. OPW recommends the use of Flexworks Stabilizer Bar Support System for proper mounting of 10 Series Valves.

#### NOTICE:

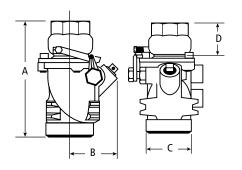
As per NFPA 30A, electrical supply to the submersible pump must always be disconnected before servicing meters, dispensers or emergency shut-off valves.

# **Replacement Valve Tops**

Model #	<b>Body Size</b>		Connection	Poppet	Application	Top Connection	Profile
Widuei #	in.	cm	Threads	Configuration	Аррисации	Top Connection	Profile
10RFT-5750	11/2	4	NPT	Single	Pressure	Female	
10RFTP-5751	11/2	4	NPT	Double	Pressure	Female	
10FTP-5701	11/2	4	NPT	Double	Pressure	Female	Low Profile
10RMT-5850	11/2	4	NPT	Single	Pressure	Male	
10RMTP-5851	11/2	4	NPT	Double	Pressure	Male	
10SHMTP-5811	11/2	4	NPT	Double	Suction	Male	
10RUTC-5975	11/2	4	NPT	Single	Pressure	Complete Union	
10UTCP-5901	11/2	4	NPT	Double	Pressure	Complete Union	Low Profile
10RFT-5742	2	4	NPT	Single	Pressure	Female	
10RFTP-5752	2	5	NPT	Double	Pressure	Female	
10RMT-5842	2	5	NPT	Single	Pressure	Male	
10RMTP-5852	2	5	NPT	Double	Pressure	Male	
10RUTC-5962	2	5	NPT	Single	Pressure	Complete Union	
10RUTCP-5972	2	5	NPT	Double	Pressure	Complete Union	

# 11/2" Dimensions

	10	BF	10BFP 10SBFP		10BM		10BHMP 10SBHMP		10BU		10BUP 10SBUP	
	in.	mm	in.	mm	in.	mm	in.	mm	in.	mm	in.	mm
Α	6 <sup>21</sup> / <sub>64</sub>	161	621/64	161	613/16	173	7 <sup>11</sup> / <sub>16</sub>	195	71/4	184	71/4	184
В	23/4	70	<b>2</b> <sup>3</sup> / <sub>4</sub>	70	23/4	70	23/4	70	23/4	70	23/4	70
С	211/16	69	211/16	69	211/16	69	211/16	69	211/16	69	211/16	69
D	1 <sup>3</sup> / <sub>4</sub>	44	1 <sup>3</sup> / <sub>4</sub>	44	2 <sup>1</sup> / <sub>4</sub>	57	31/8	79	211/16	69	211/16	69



### 2" Dimensions

		RF RFS	10RM 10RMS				10RFP 10RFSP		10RMP 10RMSP		10RUP 10RUSP	
	in.	mm	in.	mm	in.	mm	in.	mm	in.	mm	in.	mm
Α	83/8	213	9 <sup>27</sup> / <sub>32</sub>	250	913/32	239	83/8	213	9 <sup>27</sup> / <sub>32</sub>	250	913/32	239
В	37/64	79	37/64	79	37/64	79	37/64	79	37/64	79	37/64	79
С	31/4	83	3 <sup>1</sup> / <sub>4</sub>	83	31/4	83	3 <sup>1</sup> / <sub>4</sub>	83	31/4	83	31/4	83
D	3 <sup>1</sup> / <sub>16</sub>	78	<b>4</b> <sup>9</sup> / <sub>16</sub>	116	37/8	98	3 <sup>1</sup> / <sub>16</sub>	78	<b>4</b> <sup>9</sup> / <sub>16</sub>	116	37/8	98

# **Other Replacement Parts**

Part #	Description
202950	1 <sup>1</sup> / <sub>2</sub> " Tetra Seal
H11361M	2" Tetra Seal
H07659M	Link Spring
H07643RB	Link Retaining Screw
H04788M	Hold-Open Link (Brass)
H05361	Safety Hub S/A-Fusible Link
10UBK-015	U-Bolt Kit for 11/2"
10URK-020	U-Bolt Kit for 2"